



CONSTRUCTION SUMMARY

TH 2 Block 11 - 1 - Bedford 5 Elev A

Extras at Time of Sale

GRANITE KITCHEN COUNTER TOP AND UNDERMOUNT SINK

Worksheet Note:

VENDOR TO SUPPLY AND INSTALL A 5 FT. BY 7 FT. DECK WITH STAIRS TO GRADE

Worksheet Note:

CABINETRY - VANITY CABINETS

Inv.736 1 - VANITY CABINETS - VIKING - VANITY BANK OF DRAWERS - 55CM MAX IN MASTER ENSUITE

Line8378 Note:

27Apr16 / 16Aug16

ELECTRICAL

Inv.736 1 - CEILING OUTLET - ON NEW SWITCH - EXTRA INTERIOR CEILING OUTLET ROUGH IN NO FIXTURE ON NEW SWITCH CENTERED ABOVE BREAKFAST BAR - AS PER SKETCH

Line6824 Note:

27Apr16 / 16Aug16

HARDWOOD FLOORING

Inv.736 1 - HARDWOOD FLOORING - STANDARD SERIES - MRCIER 2 1/4 OAK - LANDINGS

Line6825 Note:

27Apr16 / 16Aug16

MISCELLANEOUS

PAINT AND STAIN

Inv.736 1 - STAIN OAK RAILINGS AND STAIRS - RAILINGS - PICKETS - NEWEL POST - NOSING - STRINGERS - TREADS AND RISERS - WROUGHT IRON PICKETS - COMPLETE- STAIN OAK - PRICE IS PER SET

Line9485 Note:

27Apr16 / 16Aug16

RAILINGS

Inv.736 1 - UPGRADE RAILING - UPGRADE 2 - LEVEL 1 - WROUGHT IRON - BLACK

Line9484 Note:

27Apr16 / 16Aug16

GREAT ROOM
18'10"x12'0"

PATIO DOOR

OPT. COFFERED CEILING

TH2 BIK11

ceiling outlet
on new switch.

FLUSH BREAKFAST BAR

DW

BREAKFAST
9'10"x11'6"

KITCHEN
9'0"x11'6"

F

MUD

DN IF REQD.

DOOR WHERE
GRADE PERMITS

OTA

UP

PWD

WIC

DN

SUNKEN
FOYER

GARAGE
10'0"x24'4"(20'3")

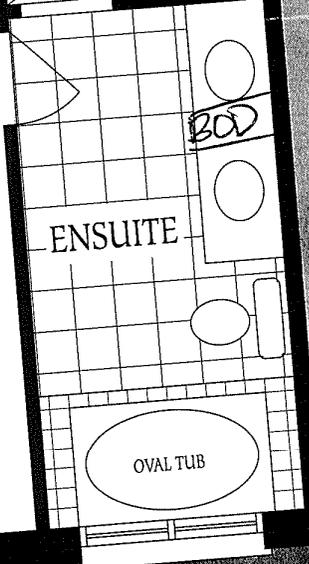


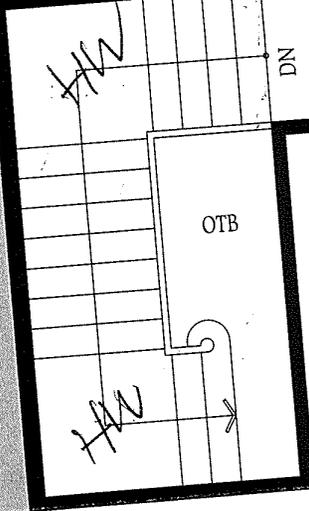
GROUND FLOOR
ELEVATION

PORCH

BEDROOM 2
9'0"x13'8"

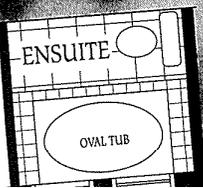
TH2
BIK 4

BEDROOM 3
9'6"x12'6"



MASTER BEDROOM
12'0"(10'0")x16'7"

SECOND FLOOR
ELEV. A



TH2
BK11

UNFINISHED
BASEMENT
No Changes

